PREPARING YOUR FAMILY FOR IMMIGRATION ENFORCEMENT

Your

Rights

Immigration

Services

Important

Forms

Important

Numbers



PREPARING YOUR FAMILY FOR IMMIGRATION ENFORCEMENT



RIGHTS & RESPONSIBITIES



RIGHTS & RESPONSIBILITIES

BEFORE A RAID

2 Make An Emergency Plan

DURING A RAID

- 3 What To Do During A Raid
- 4 What To Do If Immigration Comes To Your House
- 4 What To Do If Immigration Comes To Your Place Of Work
- 4 What To Do If Immigration Detains You In A Public Place

AFTER A RAID

- 5 If You Are Arrested
- 6 Important Information About Detention By I.C.E.
- 7 Your Rights In Detention

APPENDIX A | IMMIGRATION LEGAL SERVICES PROVIDERS

9 Immigration Legal Services Providers

APPENDIX B | IMPORTANT FORMS

- 11 Instructions About Filling Out Power Of Attorney
- 12 Power Of Attorney For Childcare
- 13 Information On Important Telephone Numbers
- 14 Important Family Records
- 15 How To Register Your U.S. Born Children In Mexico
- 16-17 Medical Information And Family Identification
 - 18 Contacts For Legal Problems, Identity Theft And Fraud
 - 19 Emergency Attention For Pets

APPENDIX C | IMPORTANT NUMBERS

- 21 Information For Detained Immigrants
- 22 List Of Consulates
- 23-28 Detention Centers List And Information

APPENDIX D | KNOW YOUR RIGHTS CARD

30 Know Your Rights Card



BEFORE AN IMMIGRATION RAID DEVELOP AN EMERGENCY RESPONSE PLAN

• Keep all of your important documents in an easily accessible place. Make copies of these documents for a family member or close friend to keep in case of emergency.

- Passport -Birth Certificate

-Marriage License -Properties Title

-All immigration documents, including "A" number

 Speak with a non-profit immigration lawyer to assess your individual immigration situation (see APPENDIX A for a list).

-Always have the number or card of a respected legal service provider or immigration lawyer in case of emergency.

-Your family should also have these numbers.

• Have an emergency plan at your place of work.

-Ask if your coworkers are willing to stay silent and ask to speak with a lawyer in the event that immigration comes to your workplace.

-If your workplace has a union, speak with the union representative to better learn how to prepare in case of a raid.

Have a plan to protect your family.

-Prepare a "Power of Attorney" form to ensure the proper care of your children with a relative or family friend in case you are detained.

-This is <u>very important</u>, and in an emergency, would allow for a close friend or family member to care for your children rather than them being placed into the foster care system (see APPENDIX B).

-Obtain a valid passport for your children.

-If your child is a citizen of the United States, obtain a passport for them as soon as possible. They will need this to travel outside of the country.

-If your child is not a citizen of the U.S., obtain a passport from their birth country. You can get this from your country's consulate (see APPENDIX C).

-Register your child as a citizen of your home country at that country's consulate so you do not have problems in that country once you arrive.

-For example, in some countries, children that are not registered cannot attend school. See p. 16 for info on how to register your U.S. born children in Mexico.

HAVE A PLAN TO PROTECT YOUR FAMILY!

DURING A RAID

WHAT TO DO DURING A RAID

What to do if the police or an immigration agent interrogates you:

- ✓ You have the right to ask if you are being detained or arrested.
 - -If the officer says "No, you are not under arrest or being detained," ask him or her if you are free to leave. If he/she says yes, slowly and calmly walk away.

-If the officer says "Yes, you are under arrest and/or being detained," then YOU HAVE THE RIGHT TO REMAIN SILENT!!

If you have valid documents:

✓ Show them to the officer. Always carry them with you.

If you do not have valid documents to be in this country:

- ✓ Do not answer any questions.
- ✓ Do not show false documents.
- ✓ Only say "I need to speak with my attorney."
- ✓ Do not say anything about where you are from or how you got into this country.
- ✓ Show the officer the "Know Your Rights" card (see APPENDIX D).

ABOVE ALL

DO NOT SHOW FALSE DOCUMENTS AND DO NOT LIE!!

WHAT TO DO IF IMMIGRATION COMES TO YOUR HOUSE:

- If the police, immigration agent, or other government agent tries to enter your house:
 - > Do NOT open the door!!
 - -It is very important to ask them if they are the police or immigration.

 (Sometimes, immigration agents will say they are the police, so ask them very specific auestions)
 - If it is immigration, they are not allowed to enter for any reason unless you open the door or give them permission to enter.
 - -Even if you only open the door, but do not explicitly give permission to enter, the agent might say that by opening the door you gave consent to enter.
 - -Or if Immigration has a criminal warrant.
 - > If it is the police, they need a "Search Warrant" to enter your house.
 - -A search warrant is a signed paper by a judge that authorizes the officer to enter your house.
 - -The warrant should say in detail who the person is that the officer is looking for.
 - If they have an arrest warrant but not a search warrant, they are not legally able to enter your house.
- If an officer enters your home:
 - -Write down the names and badge numbers of the officers.
 - -Tell them that you have not given them consent for a search.
 - -Take down the names, address, and numbers of anyone who is present.
- **Do not run** It is not safe.

WHAT TO DO IF IMMIGATION COMES TO YOUR PLACE OF WORK:

- STAY CALM
 - Do not run!
 - It is not safe to run.
- In order to enter your workplace, the officer must have a warrant from a judge or permission from your boss.

WHAT TO DO IF IMMIGRATION STOPS YOU IN PUBLIC:

- If they stop you in the street:
 - They must have proper order/warrant to do so; ask to see it.
 - -Or they have to have reasonable suspicion that you are not in this country legally.

REMEMBER:

You have the right to remain silent. Do not say anything about your immigration status or where you were born. If you have valid immigration documents, show them.

AFTER A RAID

IF YOU ARE ARRESTED

• Find out who has arrested you.

- -Write down the names of the officers and their organizations (FBI, ICE, CBP, etc.).
- -Write down badge numbers (on uniform) and vehicle license plate numbers.

Do not sign any documents you do not understand before speaking with an attorney.

- -It's possible that the agents will try to pressure you to sign something.
- -Do not let them pressure you. They could be trying to get you to sign something that renounces your right to appear before an immigration judge.

Contact your lawyer or a family member.

- -You have the right to call someone after your arrest.
- -Memorize the number of your lawyer, family member, or union representative.
- -Contact them immediately.

Contact your consulate.

- -You have the right to contact the consulate of your native country to request assistance.
- -You have the right to tell the agent to inform the consulate of your arrest.
- -The consulate can help you find an attorney.
- -The consulate may also offer to contact your family.

• Apply for bail.

- -Apply for bail while in immigration custody, even if the agent says it is not suitable.
- -You must be able to show that you are not going to flee and are not a danger to the community.

DO NOT SIGN ANYTHING YOU DO NOT UNDERSTAND BEFORE CONSULTING WITH A LAWYER!

AFTER A RAID


IMPORTANT INFORMATION ABOUT IMMIGRATION DETENTION

How long can the local government detain a person with a detention order from I.C.E.?



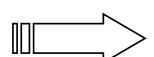
According to federal regulations, a person detained pursuant to an immigration detainer cannot be held for more than 48 hours, excluding Saturdays, Sundays and holidays. The 48 hour period starts to run after the local or state police would have released that person from their custody for any underlying offense.

What happens once the 48 hours has passed?



Because an ICE detainer only allows for an individual to be detained for 48 hours beyond what is permitted by state or local law, the detained individual should be immediately released after the 48-hour period has ended. After this period, you and/or your lawyer should ask that you be released if you are not released automatically.

What happens if the jail continues to detain a person when the order has expired?



If the jail does not have independent authority to detain a person based on criminal charges, it is illegal for them to continue to detain that person after the immigration detainer has expired. Contact an attorney if this has occurred.

NOTE about BONDS:

The 48 hours ICE has to pick up a detained individual under an immigration detainer begins to run either once the individual pays the bond for an underlying criminal charge or otherwise would have been released from state custody. Therefore, it is possible that ICE can still pick that individual up after they have paid the local/state bond, and that the time in immigration custody will not count towards a sentence. If possible, consult with an attorney as soon as possible after being detained to assess whether it is a good strategy to pay the local bond. Don't take advice from clerks or jail staff about this.

AFTER A RAID

YOUR RIGHTS WHILE IN DETENTION

YOU HAVE THE RIGHT:

- ✓ Not to sign declarations or documents, particularly the ones you do not understand.
 - -Especially those that renounce your right to a trial before a judge.
 - -If necessary, say that you would like to speak with a lawyer before signing.
- ✓ Not to offer information about your immigration status.
 - -What you say can be used against you later
- ✓ To contact your consulate.
- √ To make a call after you have been detained.
 - -Memorize the number of your lawyer or a family member.
 - -Call them immediately.
- ✓ To ask for a bond.
 - -You always should ask for a bond hearing.
- √ To have an interpreter at your first hearing if you do not speak English.

For more information about detention see APPENDIX C

APPENDIX A

NON-PROFIT IMMIGRATION LEGAL SERVICES PROVIDERS

List of Non-profit Immigration Legal Services Providers

It's recommended that you speak with these organizations before you have problems with Immigration to assess your personal situation and to see if there are remedies in case you are detained.

Organizations that do family-based petitions and Deferred Action (DACA) applications but not deportation defense:

Diocese of Grand Rapids:
 213 Sheldon Blvd SE

(616) 551-4746 Grand Rapids, MI 49503-4513

Hispanic Center of Western Michigan: 1204 Grandville Ave SW

(616) 742-0200 Grand Rapids, MI 49503

• Diocese of Kalamazoo: 215 N. Westnedge Ave

(269) 385- 1019 Kalamazoo, MI 49007

Organizations that do a variety of immigration cases including deportation defense:

• St. Vincent Catholic Charities: 2800 West Willow St (517) 323-4734 Lansing, MI 48917

Justice for Our Neighbors: 207 Fulton St East Grand Rapids, MI 49503

(734)) 422-0149 Newburg United Methodist Church

36500 Ann Arbor Trail Livonia, MI 48150

• Freedom House (help with asylum cases within a year of your arrival):

(313) 964-4320 2630 West Lafayette Blvd

Detroit, MI 48216

• Wayne State Immigration and Asylum Clinic (help with asylum cases):

(313) 577-3933 471 Palmer St

Detroit, MI 48202

• University of Detroit Mercy Immigration and Asylum Clinic:

(313) 596-9456 651 East Jefferson Ave

Detroit, MI 48226

• International Institute of Metro Detroit: 111 East Kirby St

(313) 871-8600 Detroit, MI 48202

• Telamon Corporation: Patricia Carmona, BIA Accredited Rep.

(517) 323-7002, Ext 124 416 N Cedar St

Lansing, MI 48912

• Lighthouse Immigrant Advocates: 610 Butternut Dr., Ste. 100

(616) 298-8984 Holland, MI 49424

• Michigan Immigrant Rights Center: 3030 S. 9th St, Ste 1B

(734) 239-6863 Kalamazoo, MI 49009

1-800-968-4046 (For farmworkers only)

APPENDIX **B**

IMPORTANT FORMS

POWER OF ATTORNEY FORM: Instructions for how to fill it out.


The parent or legal guardian should fill out this form to give a third party general power to make the majority of decisions and to do the majority of things that a parent would do for their child.

- 1. You should make copies of this form once it is signed. Use the copies whenever possible in order to protect the original.
- 2. The form should be signed by the mother or father with legal custody or the legal guardian.
- 3. The mother or father has to sign the form in front of a notary public. You can ask jail staff to help find the notary in the jail. Every bank has a notary public. You should not have to pay a high fee.
- 4. These forms do not last more than 180 days under the delegation laws of parental powers in the state of Michigan. If you sign the power of attorney in advance, you will have to re-sign it if it is expired when you need it.

DELEGATION OF PARENTAL AUTHORITY CONSENT OF CARE OF MY CHILD

(1)	I,, The custodial parent of			
	Parent's Name		pursuant to MCL 700 5103 delegate	
	Child's Name	Child's Birthdat	pursuant to MCL 700.5103, delegate	
	all parental powers	regarding care of my minor chil	ld, including but not limited to the right to seek	
	medical, dental, or ps	sychological care and to enroll t	he minor child in school to:	
	New Custodian's Name	·		
(2)	The express purpose	of this power is to allow the age	ent to do all things necessary to ensure the safe	
	and efficient care of	my child, and to do all things ne	ecessary for his or her care. The reason for this	
	placement is not for e	educational purposes.		
(3)	This Power of Attorn	ney does not confer upon	the power to consent New Custodian's Name	
	to marriage or the po	wer to release the minor for ado		
(4)	This Power of Attorney shall be effective for a period no longer than 180 days, after which time it			
	may be renewed by the	he undersigned.		
(5)	The power granted by	y this document may be revoked	l at any time at the direction of	
	Parent's Name	·		
Date:		Parent's	s Signature	
State of Count	of Michigan) ss ty of)	T mone		
On the	e day of red before me and execut	, 20,ed the foregoing document and acl	personally knowledges the same to be his/her free act and deed.	
		 Signature		
		Name:		
			Aichigan, County of	

\$ ⁹ C	Important Telephone Numbers and Information
Emergency: In case of serious emergency-	Insurance Information:
CALL 911	Health Insurance
	Company:
Police Department:	Phone Number:
Fire Department:	Policy Number:
Consulate of my country:	Car Insurance
Family/Important Contacts in the U.S.	Company:
Name:	Phone:
Home Phone:	Policy Number:
Cell Phone:	Car 1:
Work:	VIN #/Plate #:
Relationship:	Car 2:
Name:	VIN #/Plate #:
Home Phone:	Home Insurance
Cell Phone:	Company:
Work:	Phone:
Relationship:	Policy Number:
Family/Important Contacts in my Country	Important Medical Information
Name:	Doctor Name:
Home Phone:	Phone:
Cell Phone:	Dentist Name:
Work:	Phone:
Relationship:	Pediatrician's Name:
Name:	Phone:
Home Phone:	Hospital:
Cell Phone:	Phone:
Work:	Pharmacy:
Relationship:	Phone:



Important Family Records

Use this form in order to have all important information in the same place. Put originals of each document in a safe place (e.g. lock box).

	each document in a safe place (e.g. lock box).
Important Work Numbers	Important School/Daycare Numbers
Employer #1	School #1
Name:	Name of Child:
Phone:	Name of School:
Supervisor:	Name of Teacher:
Date Started:	Phone:
Union Rep:	School ID Number:
Phone:	Name of Child:
Employer #1	Name of Teacher:
Name:	School ID Number:
Phone:	School #2
Supervisor:	Name of Child:
Date Started:	Name of School:
Union Rep:	Name of Teacher:
Phone:	Phone:
Important Information about your Vehicles	School ID Number:
Vehicle 1 Make/Model:	Name of Child:
Plate #:	Name of Teacher:
VIN/ID #:	School ID Number:
Car Loan:	Social Security #/ITIN
Insurance:	Name:
Vehicle 2 Make/Model:	Number:
Plate #:	Name:
VIN/ID #:	Number:
Car Loan:	Name:
Insurance:	Number:
Attach a copy of each vehicles registration and insurance and a photograph of each vehicle.	Attach a copy of each social security card.

REGISTERING YOUR U.S. BORN CHILDREN IN MEXICO

WHAT SHOULD I DO SO THAT MY CHILDREN BORN IN THE UNITED STATES ARE REGISTERED IN MEXICO?

REQUIREMENTS:

- Both parents must present themselves at the nearest Mexican Consulate and bring the following:
- Original certified copy of minor child's long-form birth certificate. The birth certificate should contain the
 place, date and time of birth for the child, as well as the names and dates of birth of the parents. If there
 are errors on these documents they will not be accepted. The original certified copies will not be returned.
- U.S. passport or state ID of minor child.
- Original birth certificate of both parents. If one of the parents is not a Mexican citizen, they should present their birth certificate, with an apostille from their country of origin, and translated into Spanish, unless it is a U.S. birth certificate.
- Marriage certificate (if the parents are married).
- Official and unexpired ID for both parents (passport, matricula, voting card); if one is not of Mexican origin, then they should present their valid passport from their country of origin. The name should appear as it does on the birth certificate.
- Two witnesses with official, unexpired IDs (family members, friends, etc).

NOTE: You must bring two double-sided copies of each document.

Important: In the case of a single mother, the registration can only take place with her presence if the child is registered on the birth certificate with only her last names, and only if the father's name and information does not appear on the birth certificate.

If the registration is for an adult child over the age of 18, the registration can take place without the presence of the parents.

The registration is free. The cost for each certified copy of the registration is \$13. If you want a certified copy, it will be sent by mail. Bring a pre-paid EXPRESS MAIL envelope with you the day of the appointment (available at the U.S. post office).

THE REGISTRATION WILL TAKE PLACE BY APPOINTMENT ONLY BY CALLING (313) 964-4515 EXT. 15. PLEASE CALL BETWEEN 3 PM AND 5 PM.



Consulado de México The Penobscot Building 645 Griswold Street, Suite 830 Detroit, MI 48226

Phone numbers: 313-964-4515/4517/4532/4534

Fax: 313-964-4522

Mexitel: 1-877-369-4835 (schedule an appointment)

Email: detroit@sre.gob.mx/detroit



Family Medical Information and Identification

Attach a copy of birth certificates, records of vaccination, and photos of each family member.

Family Member #1				
Name:				
Date of Birth:	Organ Donor:	Yes	No	
Allergies:				
Medications:				
Medical Conditions & Medical History:				
Family Member #2				
Name:				
Date of Birth:	Organ Donor:	Yes	No	
Allergies:				
Medications:				
Medical Conditions & Medical History:				
Family Member #3				
Name:				
Date of Birth:	Organ Donor:	Yes	No	
Allergies:				
Medications:				
Medical Conditions & Medical History:				
Family Member #4				
Name:				
Date of Birth:	Organ Donor:	Yes	No	
Allergies:				
Medications/Medical Conditions and history:				

Family Member #5			
Name:			
Date of Birth:	Organ Donor:	Yes	No
Allergies:			
Medications:			
Medical Conditions & Medical History:			
Family Member #6			
Name:	,		
Date of Birth:	Organ Donor:	Yes	No
Allergies:			
Medications:			
Medical Conditions & Medical History:			
Family Member #7			
Name:			
Date of Birth:	Organ Donor:	Yes	No
Allergies:			
Medications:			
Medical Conditions & Medical History:			
Persons who CAN pick up my children from	Persons who	CANNOT p	ick up my children
school/day care	NI.		
Name:	Name:		
Date of Birth:			
Home Phone:	Name:		
Cell Phone:			
Work:	Name:		
Relationship:			
Name:	*Please inform personnel at your children's school		
Date of Birth:	that the persons listed in these sections have		
Home Phone:	permission to pick up your children or do not have		
Cell Phone:	permission.	alaine eel	
Work:		_	er, attach a copy of
			opy with the school
Relationship:	and/or day care o	ı your child	aren.



Contacts for Legal Problems, Identity Theft, and Fraud

For your security, DO NOT NOTE the numbers of your credit cards or account numbers on this document.

	document.
Credit Card Companies	Contacts for your Financial Affairs
Card #1	Checking Account #1
Company:	Bank:
Toll-Free Number:	Toll-Free Number:
Names on Card:	Persons with Access:
Card #2	Checking Account #2
Company:	Bank:
Toll-Free Number:	Toll-Free Number:
Names on Card:	Persons with Access:
Card #3	Savings Account #1
Company:	Bank:
Toll-Free Number:	Toll-Free Number:
Names on Card:	Persons with Access:
	Savings Account #2
	Bank:
Report theft of credit cards IMMEDIATELY!	Toll-Free Number:
Report theje of creat cards inniversal transfer	Persons with Access:
Public Agency Contacts	Civil Legal Assistance
Domestic Violence Help:	Legal Aid:
Public Prosecutor:	Immigration Attorney:
Report Child Abuse:	Other Attorney:



Emergency Care for Pets

Pet #1		
Name:		
Date of Birth:		
Breed:		
Description:		
Registration Number:		
Medications:		
Medical Problems:		
Pet #1		
Name:		
Date of Birth:		
Breed:		
Description:		
Registration Number:		
Medications:		
Medical Problems:		
<u>Veterinarian</u>	Emergency Housing for Pets	
Name:	Name:	
Phone:	Phone:	
Address:	Address:	
Emergency Phone:		
Attach a nhotoa	ranh of each net!	

APPENDIX **C**

IMPORTANT NUMBERS

<u>Information for Detained Immigrants and Immigrant Advocates in Michigan:</u>

ICE Detainee Locator Online

http://locator.ice.gov/odls/homePage.do

Immigrant Detention Centers:

Calhoun County Jail

185 E. Michigan Street Battle Creek, Michigan 49014 (269) 969-6303

Chippewa County Jail

325 Court Street Sault Ste. Marie, MI 49783 (906) 635-7620

Wayne County Jail - "Dickerson"

3501 Hamtramck Dr. Detroit, MI 48212 (313) 875-7000

Monroe County Dormitory Facility

7000 East Dunbar Road Monroe, Michigan 48161 (734) 240-8000

Government Offices:

Immigration and Customs Enforcement (ICE) -

Detroit

333 Mt. Elliott St. Detroit, MI 48207 (313) 568-6049

Grand Rapids

517 Ottawa Ave NW Grand Rapids, MI 49503-1424 (616) 254-1200

United States Citizenship and Immigration Services (USCIS):

USCIS National Customer Service Line

1-800-375-5283

USCIS Detroit District Office

11411 East Jefferson Ave Detroit, MI 48214 (313) 926-4202* *If the recorded message does not address your question for USCIS about an application that is being decided at the Detroit District Office and you need to speak, press 1 and extension 4522 to speak with an operator

Executive Office for Immigration Review Immigration Court:

Detroit Court

477 Michigan Ave, Ste. 440 Detroit, MI 48226 (313) 226-2603 Automated information line for court date and decision information for aliens in removal (deportation) proceedings – "A#" is required but anyone can call: 1-800-898-7180

Customs and Borders Protections (CBP)/ICE:

Grand Rapids

6450 Air Cargo Drive SE Grand Rapids, MI 49512 (616) 942-5245

List of Consulates:

Consulate of Mexico

Detroit

645 Griswold Street, Suite 830 Detroit, MI 48226 (313) 964-4515

Consulate of Guatemala

Chicago

5559 N Elston Ave. #100 Chicago, IL 60630 (312) 540-0781

Consulate of El Salvador

Chicago

177 N. State #200, Mezzanine Chicago 60601 (312) 332-1393

Consulate of Honduras

Chicago

4439 W. Fullerton Avenue Chicago, IL 60639 (773) 342-8281

Consulate of Costa Rica

Chicago

30 N Michigan Avenue #1922 Chicago, IL 60602 (312) 470-0282

Consulate of the Dominican Republic

Chicago

8770 W Bryn Mawr Ave #1300 Chicago, IL 60631 (773) 714-4924

Iraqi Consulate General

Detroit

16445 W. 12 Mile Road Southfield, MI 48076 (248) 423-1250

Consulate General of Lebanon

Detroit

1000 Southfield Town Center, Suite 2450 Southfield, MI 48075 (248) 945-3511

Consulate General of the Republic of Yemen

13530 Michigan Ave #350 Dearborn, MI 48126 (313) 436-5502

Egyptian Consulate

Chicago

500 N. Michigan Ave., Suite 1900 Chicago, IL 60611

Here's a list of other facilities where individuals could be detained:

Chippewa County Correctional Facility

Warden Connie Horton 4269 W. M-80 Kincheloe, MI 49784 (906) 495-2275 **St. Clair County Jail** 1170 Michigan Road Port Huron, MI 48060-4658 (810) 987-1721

Monroe County Main Jail Facility

100 E 2nd Street Monroe, MI 48161 734-240-7430

Detroit Field Office Calhoun County Correctional Center

Enforcement and Removal Operations Leadership

Facility Main Telephone Line: (269) 969-6304 Field Office Main Telephone Line: (313) 568-6049

Facility Location

Street Address:

185 E. Michigan Street Battle Creek, MI 49014

Parking: Parking adjacent to facility.

Accessibility for Individuals with Special Needs: The facility is in compliance with the Americans with Disabilities Act (ADA).

Hours of Visitation

Friends and Family Visits

Mondays through Fridays: 7 a.m. − 3:00 p.m.

A-E Monday F-J Tuesday K-O Wednesday P-T Thursday U-Z Friday

Visitors must sign-in no later than 2:15 p.m. for visitation.

Visitors must present a valid verifiable government-issued identification card to enter the facility.

Visits shall not exceed 20 minutes per visit and allowed two visits per day for a maximum visitation time of 40 minutes per day.

Minors who are visiting the facility must be accompanied by an adult guardian (18 years or older). Minors must not be left unaccompanied in the waiting room, visiting room, or any other area.

Attorney Visits

Legal representatives of detainees are authorized to visit their clients during the following hours:

Daily, 7 a.m. - 3 p.m. There are no restrictions as to the number of legal representatives' visits, with the exception of a declared facility emergency.

A list of pro bono (free) legal organizations will be posted in all detainee housing units and other appropriate areas. This list shall be updated quarterly. If a detainee wishes to see a representative or paralegal from that organization, it is the detainee's responsibility to contact them for an appointment.

Consular Visits

Consular officials may meet with their detained nationals at any time. It is requested that prior arrangements be made with the ICE Supervisory Deportation Officer to the extent possible, and that consular officials bring appropriate credentials when they come to the facility. The ICE Supervisory Deportation Officer in charge of the facility can be reached at (313) 568-6049, ext. 8562.

Clergy Visits

Clergy may visit detainees at any time, but must make prior arrangements with the Chaplain's Office at (269) 969-6304.

Visiting Restrictions

- 1. All family or other social visits are non-contact.
- 2. No firearms or weapons of any kind are permitted in the facility.
- 3. If visitors are or appear to be intoxicated, visitation will not be allowed.
- 4. All visitors are subject to search while in the facility.
- 5. Visitors are not allowed to pass or attempt to pass any items to detainees.
- 6. Visitors are not allowed to carry any items into the visitation area.

Search Procedures (prior to or during all visitations)

All individuals requesting admittance to the facility or the visitation area are subject to a pat-down search of their person, an inspection of their belongings, and a metal scan search. Individuals refusing to cooperate with a reasonable search will not be admitted. No firearms or weapons of any kind are permitted. No electronic devices (cell phones, pagers, radios, etc.) are permitted in the secure areas of this facility.

Contacting Us

If you need information about a detainee that is housed at this facility, you may call (313) 568-6047 between the hours of 7 a.m. and 5 p.m. When you call, please have the individual's biographical information ready, including first, last and hyphenated names, any aliases he or she may use, date of birth, and country of birth.

Calling a Detainee

Detainees cannot receive incoming calls. If you need to get in touch with a detainee to leave an urgent message, you must call (269) 969-6304 or (313) 568-6047 and leave the detainee's full name, alien registration number and your name and telephone number where you can be reached. The detainee will be given your message.

Freedom of Information Act (FOIA)

All FOIA and Privacy Act requests must be submitted on form <u>G-639</u> (Freedom of Information / Privacy Act Request) or in letter format. All requests must contain the original, notarized signature of the subject in question. Please complete the form G-639 thoroughly and if writing a letter, be sure to include the full name, any other names used, date of birth, place of birth, A-number of the alien you are seeking information about, as well as your full name, address, and telephone number, so that we may contact you if we have any questions.

Mail your FOIA or Privacy Act request to:

U.S. Immigration and Customs Enforcement Freedom of Information Act Office 800 North Capitol Street, NW, Room 585 Washington, D.C. 20536

Phone – 1-866-633-1182 E-mail – ICE-FOIA@dhs.gov

Finding the Status of a Case

Immigration Court

For information about a matter before the immigration court, you may call 1-800-898-7180 to speak with them directly. Applications for relief from removal and other applications requested by the immigration judge must be filed directly with the immigration court.

Board of Immigration Appeals (BIA)

For information about a matter before the Board of Immigration Appeals (BIA), you may call (703) 605-1007 where you can obtain automated information or speak with a live representative during office hours.

Legal Help

For a list of pro bono representatives that offer free services on the national level and could help you, see APPENDIX A, or go to this website: http://www.justice.gov/eoir/list-pro-bono-legal-service-providers.

Press/Media

The Facility has a responsibility to protect the privacy and other rights of detainees and members of the staff. Therefore, interviews will be regulated to ensure the orderly and safe operation of the Facility. Ordinarily, live television or radio interviews will not be permitted in the facility. Press should contact Mr. Khaalid Walls at (313) 226-0726 for further information.

Personal Interviews

A news media representative who desires to conduct an interview with a detainee must apply in writing to the Detroit Field Office, Office of Enforcement and Removal Operations, indicating familiarity with and agreement to comply with the rules and regulations of the facility as provided to that person by staff.

Detainee Consent

A detainee has the right not to be interviewed, photographed, or recorded by the media. Before interviewing, photographing, or recording the voice of a detainee, a visiting representative of the media must obtain written permission from that individual.

Feedback/Complaints

We strive to provide quality service to people in our custody, their family, friends, and to their official representatives. If you believe that we have not lived up to this commitment, we would like to know. If we have met or exceeded your expectations, please let us know that as well. To comment on the services provided at this office, please write to:

Field Office Director, Enforcement and Removal Operations U.S. Immigration and Customs Enforcement 333 Mt. Elliott Street Detroit, MI 48207

If you feel that an ICE employee or contract services employee mistreated you and wish to make a complaint of misconduct, you may:

Contact the Field Office Director at:

Field Office Director, Enforcement and Removal Operations U.S. Immigration and Customs Enforcement 333 Mt. Elliott Street Detroit, MI 48207 (313) 568-6049

Write the Office of Professional Responsibility:

Director, Office of Professional Responsibility U.S. Immigration and Customs Enforcement P.O. Box 14475 Pennsylvania Ave, NW Washington, D.C. 20044

Contact the Joint Intake Center:

Phone Number: 1-877-2INTAKE Email: <u>Joint.Intake@dhs.gov</u>

You may also contact the Department of Homeland Security, Office of Inspector General:

245 Murray Drive, Building 410 Stop: 2600 Washington, D.C. 20528

Phone: 1-800-323-8603 Fax: 202-254-4292

Email: DHSOIGHOTLINE@DHS.GOV

Local Procedures

To post a Departure or Delivery Bond

These bonds are posted when a person has been placed into removal proceedings while in the United States. The person supplying the bond money must show proof of identity and lawful immigration status. This person (the obligor) is responsible for ensuring that the alien presents himself before an officer or agent of this agency whenever a request is made. For bond information, please call (313) 568-6049 and ask to speak to the Deportation Officer handling the case. You must have the last name of the detainee and alien registration number before calling.

To post an immigration bond for an alien being detained by ICE, you must post the bond at 333 Mt. Elliott Street, Detroit, MI 48207, Mondays through Fridays (except public holidays) between the hours of 9 a.m. and 3 p.m. Acceptable bond forms of payment are Cashier's Check from a bank or Postal Money Order. These must be made payable to the "U.S. Department of Homeland Security."

For further questions about bonds, please contact the Debt Management Center:

Debt Management Center Attention: Bond Unit P.O. Box 5000 Williston, VT 05495-5000 Telephone: (802) 288-7600 Fax: (802) 288-1226

Sending Mail

Letters sent to detainees must include the detainee's A-number (File Number), facility ID number, plus the sender's name and address. To enhance the safety of the facility, all incoming mail is subject to screening for contraband. The mail is not read upon opening, only inspected by the delivering officer. Detainees may send mail from the facility. Detainees may seal their outgoing letters and place them in the provided receptacle. All incoming mail will be delivered to the detainee, and outgoing mail will be routed to the proper postal office within 24 hours of receipt by facility staff. A mail pick-up and delivery schedule is posted in all housing units.

Detainees are allowed to purchase stamps for use. Generally, there is no limit to the amount of correspondence detainees may send at their own expense. Indigent detainees (those who have no means of financial support and no funds in their facility account) will be provided postage allowance at government expense.

When detainees depart the facility or are transferred to another facility, only their legal mail will be forwarded to them. General correspondence will be endorsed "Return to Sender" and returned to the post office.

Sending Money

If detainees receive funds in the mail, they will be taken to the processing area for the money to be placed into their account. The processing officer will provide a receipt for all funds received. Detainees are cautioned not to have cash sent to them in the mail.

Sending Packages

A detainee may receive items that are determined to be of necessity for the sole purpose of travel or release from agency custody with approval of the ICE Deportation Officer. Before sending packages to detainees, contact the detained-docket supervisor at the facility at:

(313) 568-6049

333 Mt. Elliott Street Detroit MI 48207

Note that detainees being removed from the United States are allowed one small piece of luggage. If a detainee does not have such baggage, such luggage can be sent/delivered after receiving approval from Supervisory Deportation Officer. Please be advised that for security reasons, no electronic devices (cell phones, electric razors, laptop computers, radios, etc.) will be accepted.

APPENDIX **D**

KNOW YOUR RIGHTS CARDS

Cut out these cards and carry them in your wallet.

RIGHTS CARD

I am giving you this card because I do not wish to speak to you or have any further contact with you. I choose to exercise my right to remain silent and to refuse to answer your questions. If you arrest me, I will continue to exercise my right to remain silent and to refuse to answer your questions. I want to speak with a lawyer before answering your questions.

I want to contact this attorney or organization:

Telephone number:

TARJETA DE DERECHOS

Le estoy dando esta tarjeta porque no deseo hablar o tener más contacto con usted. Yo elijo a ejercer mi derecho de mantenerme callado y me niego a contestar sus preguntas. Si me arresta, seguiré ejerciendo mi derecho a mantenerme callado y a negarme a contestar sus preguntas. Yo quiero hablar con un abogado antes de contestar cualquier pregunta.

Quiero contactar este abogado o organización:

Teléfono:

RIGHTS CARD

I am giving you this card because I do not wish to speak to you or have any further contact with you. I choose to exercise my right to remain silent and to refuse to answer your questions. If you arrest me, I will continue to exercise my right to remain silent and to refuse to answer your questions. I want to speak with a lawyer before answering your questions.

I want to contact this attorney or organization:

Telephone number:

TARJETA DE DERECHOS

Le estoy dando esta tarjeta porque no deseo hablar o tener más contacto con usted. Yo elijo a ejercer mi derecho de mantenerme callado y me niego a contestar sus preguntas. Si me arresta, seguiré ejerciendo mi derecho a mantenerme callado y a negarme a contestar sus preguntas. Yo quiero hablar con un abogado antes de contestar cualquier pregunta.

Quiero contactar este abogado o organización:

Teléfono:

RIGHTS CARD

I am giving you this card because I do not wish to speak to you or have any further contact with you. I choose to exercise my right to remain silent and to refuse to answer your questions. If you arrest me, I will continue to exercise my right to remain silent and to refuse to answer your questions. I want to speak with a lawyer before answering your questions.

I want to contact this attorney or organization:

Telephone number:

TARJETA DE DERECHOS

Le estoy dando esta tarjeta porque no deseo hablar o tener más contacto con usted. Yo elijo a ejercer mi derecho de mantenerme callado y me niego a contestar sus preguntas. Si me arresta, seguiré ejerciendo mi derecho a mantenerme callado y a negarme a contestar sus preguntas. Yo quiero hablar con un abogado antes de contestar cualquier pregunta.

Quiero contactar este abogado o organización:

Teléfono:

RIGHTS CARD

I am giving you this card because I do not wish to speak to you or have any further contact with you. I choose to exercise my right to remain silent and to refuse to answer your questions. If you arrest me, I will continue to exercise my right to remain silent and to refuse to answer your questions. I want to speak with a lawyer before answering your questions.

I want to contact this attorney or organization:

Telephone number:

TARJETA DE DERECHOS

Le estoy dando esta tarjeta porque no deseo hablar o tener más contacto con usted. Yo elijo a ejercer mi derecho de mantenerme callado y me niego a contestar sus preguntas. Si me arresta, seguiré ejerciendo mi derecho a mantenerme callado y a negarme a contestar sus preguntas. Yo quiero hablar con un abogado antes de contestar cualquier pregunta.

Quiero contactar este abogado o organización:

Teléfono:



3030 S. 9th Street, Suite 1B Kalamazoo, MI 49009 Phone: 269-492-7196

Fax: 269-492-7198

220 E. Huron Street, Suite 600A Ann Arbor, MI 48104 Phone: 734-239-6863

Fax: 734-998-9125

Statewide farmworker hotline: 1-800-968-4046

mirc@michiganimmigrant.org www.michiganimmigrant.org

The **Michigan Immigrant Rights Center (MIRC)** is a legal resource and advocacy center for Michigan's immigrants. MIRC works to build a thriving Michigan where immigrant communities experience equal justice and are fully integrated and respected. In order to realize this mission, the Michigan Immigrant Rights Center:

- Builds capacity through education and training about immigration law and the complex relationship between immigration status and immigrants' rights in areas including access to public benefits, family law and child welfare, civil rights, and worker's rights.
- Answers questions and provides technical support to attorneys and advocates serving low-income immigrants.
- Recruits, trains, and mentors volunteer pro bono attorneys.
- Leads systematic advocacy to advance the rights of low-income immigrants and their families.
- Tracks and analyzes legislative and legal developments related to immigration law and immigrants' rights.
- Builds coalition among immigrant advocacy and other social justice and civil rights organizations statewide.
- Represents individual clients in priority areas including naturalization and citizenship matters and the rights of survivors of domestic violence, refugees, unaccompanied minors, and farmworkers.
- Promotes respect and understanding among immigrants and receiving communities through our Welcoming Michigan initiative.
- Represents clients in impact cases involving violations of civil rights by law enforcement or government entities, access
 to public benefits for immigrants and children of immigrants, the unauthorized practice of immigration law, and any
 other civil legal issue relating to immigration status.

If you have a complaint regarding how Immigration or the police treated you, or another question about accessing education for your children or public benefits, do not hesitate to contact us at (269) 492-7196.

MIRC would like to thank Gerardo Zamora Diaz for his excellent work in designing the cover and index of this guide:

GERARDO ZAMORA DIAZ

GRAPHIC DESIGNER /ILLUSTRATOR gzamora89@gmail.com 269.760.8714 www.behance.net/Gerardo8